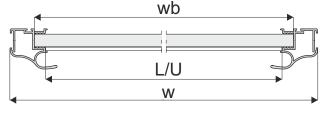


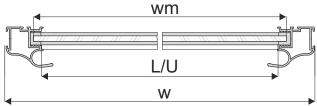
visual design – 4 wings				
door set up	w = (W - 3 + 105) : 4	w = (W - 3 + 108) : 4	w = (W - 3 + 59) : 4	
door set up	w = (W : 2 + 32) : 2	w = (W : 2 + 33) : 2	w = (W : 2 + 17) : 2	

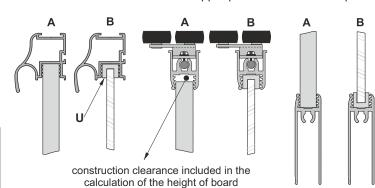


Installation method for fitting 10 mm board (diag. A) and 4 mm mirror or glass (diag. B)

- with upper profile

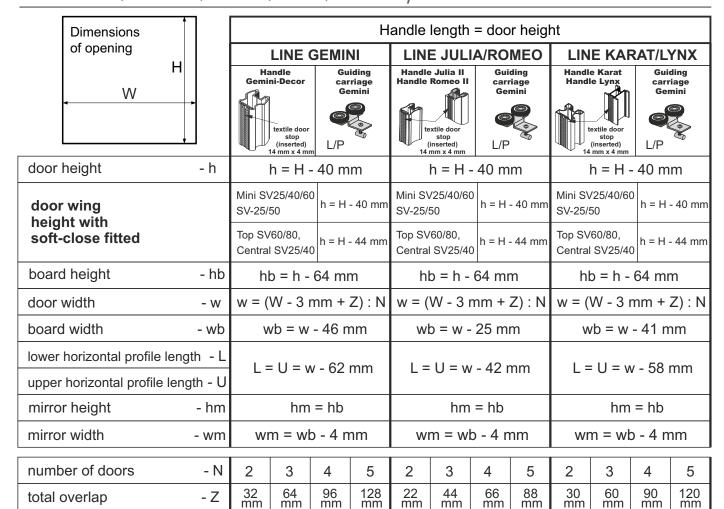
- with lower profile



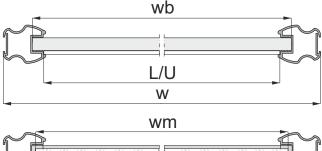


ATTENTION!

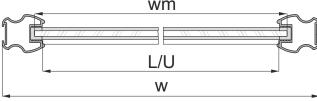
Mirror (4 mm) should be used with a safety backing film. Safety glass (4.5 mm) comprises of two thin layers with a film in-between. Both mirror and glass need fitting gaskets U. - with handle



visual design – 4 wings				
door set up	w = (W - 3 + 96) : 4	w = (W - 3 + 66) : 4	w = (W - 3 + 90) : 4	
door set up	w = (W : 2 + 29) : 2	w = (W : 2 + 19) : 2	w = (W : 2 + 27) : 2	



Installation method for fitting 10 mm board (diag. A) and 4 mm mirror or glass (diag. B)



ATTENTION!

Mirror (4 mm) should be used with a safety backing film. Safety glass (4.5 mm) comprises of two thin layers with a film in-between. Both mirror and glass need fitting gaskets U.