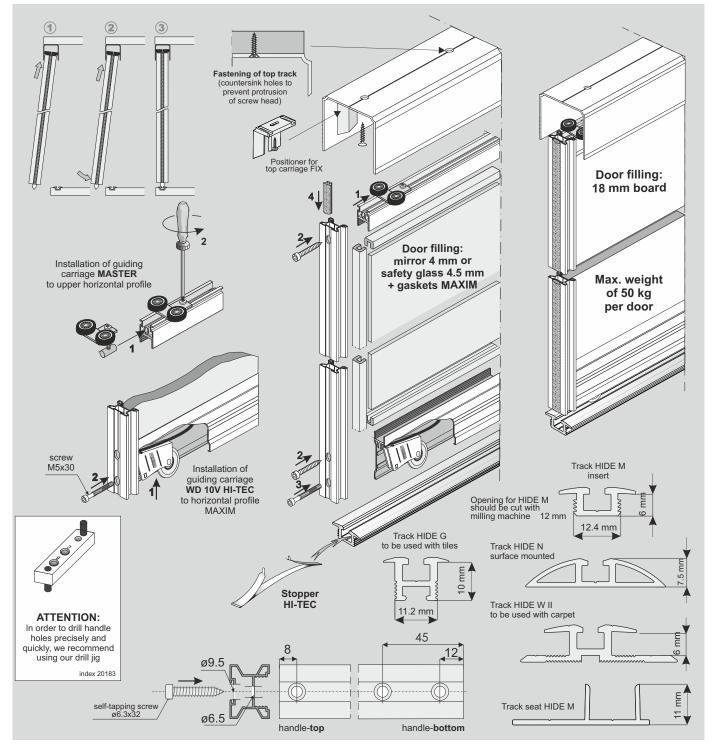
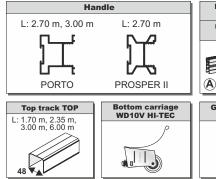
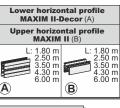


## 



## COMPONENTS





 Guiding carriage MASTER
 You must remember to purchase self-tapping screws to construct each door (4 screws per door).

 When using safety glass, you must also remember to purchase gaskets.

## DEPENDENT ON FLOOR TYPE, YOU MAY CHOOSE FROM DIFFERENT BOTTOM TRACKS







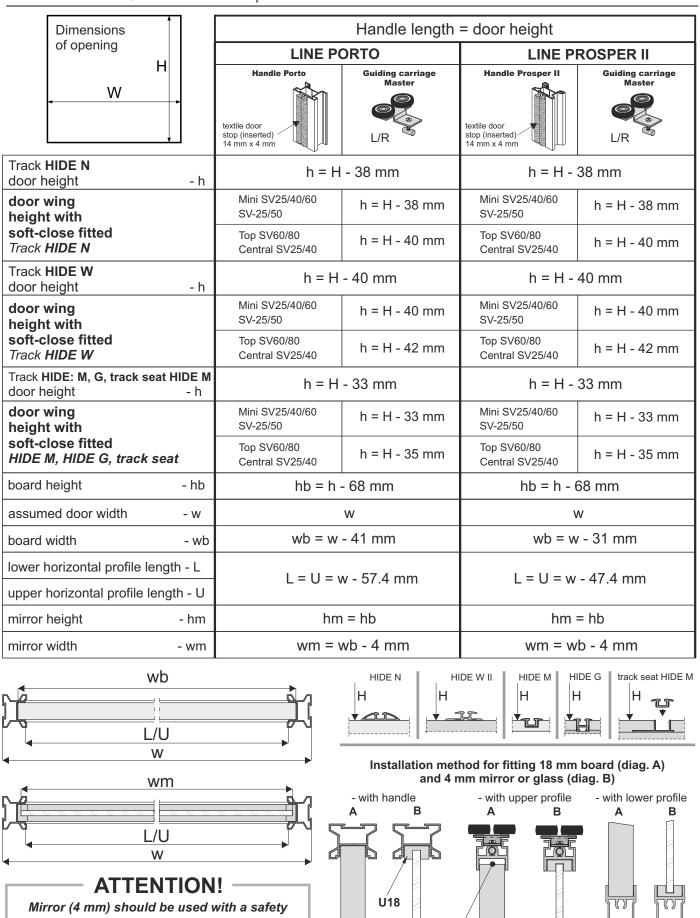




**SYSTEM** PORTO, PROSPER II / TOP 18

IINF





backing film. Safety glass (4.5 mm) comprises of two thin layers with a film in-between. Both mirror and glass need fitting gaskets U18.

ATTENTION! Film removal will reveal quality issues (eg. scratches)

construction clearance included in the calculation of the height of board

Remove protective film from aluminium elements (handles, tracks, connectors, etc.) prior to cutting them to the desired size.