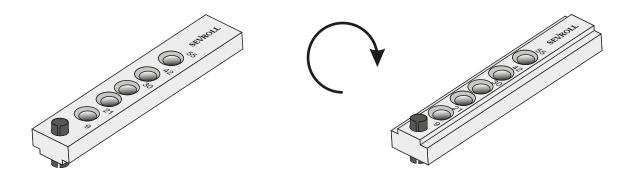
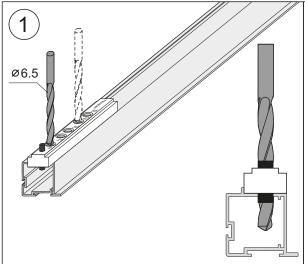
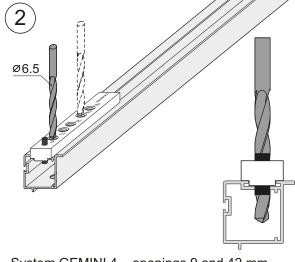
# Double sided drilling jig PAX

Double sided drilling jig enables detailed and fast drilling of openings in profiles, when assembling doors in system GEMINI 4 and EDEN 4.





System GEMINI 4 – openings 9 and 42 mm System EDEN 4 – openings 21 and 55 mm



System GEMINI 4 – openings 9 and 42 mm System EDEN 4 – openings 21 and 55 mm

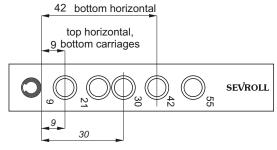
# openings Ø 6.5 in door brush channel

should be drilled with Ø9.5 drill

(we recommend using our step drill)

# Dimensions and positioning of openings

### **System GEMINI 4**



9, 30 mm - lower / upper hinge (hinged doors)

## **System EDEN 4**

