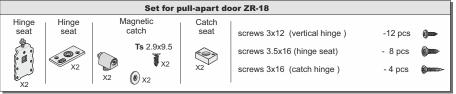
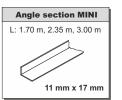


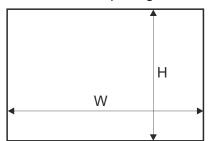
COMPONENTS





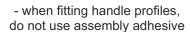


Dimensions of opening

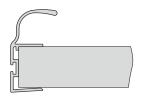


Handle length = door height

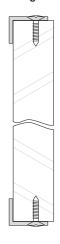
Door height		- h	h = H - 13 mm
Board height		- hb	hb = h - 3 mm
Single door system	Door width	- W	w = W - 9 mm
Two door system	Door width	- W	w = (W - 12 mm) : 2
18 mm board width #18		- wb	wb = w - 7 mm
Angle section mini length		- la	Determined after door construction

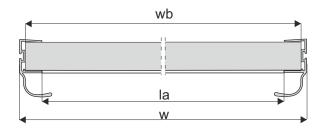


Installation method for handle with 18 mm board



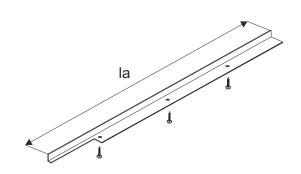
Installation method for angle section MINI 11 mm x 17 mm





ATTENTION!

Handle profile should be 3 mm longer than board height



WARNING!

SEVROLL does not bear any responsibility for deformation resulting from the application of improper quality of board (improper storage, improper humidity)